

**South Carolina Department of Health and Environmental Control** 

Promoting and Protecting the Health of the Public and the Environment

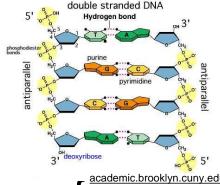
# Numeric Nutrient Criteria Development in SC Estuaries, Rivers & Streams

Dr. Casandra West, Ph.D.



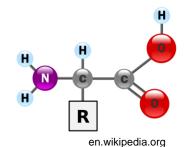
## Generally refer to nutrients as TN & TP

• Nitrogen & Phosphorus Species



 Essential for the healthy functioning of food webs and ecosystems

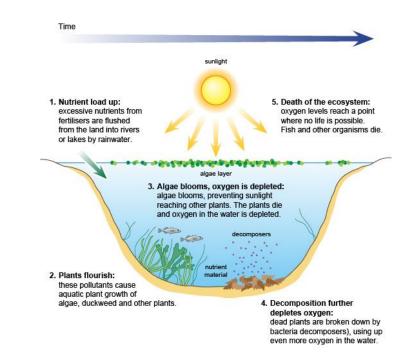
• Required for life





• Eutrophication: Results when there is an overabundance of nutrients


- Drives primary production
- Disrupts the balance of aquatic life





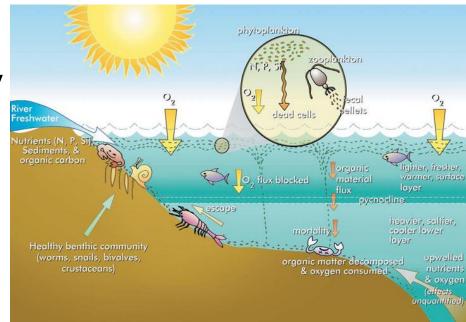
Results

## Phytoplankton blooms/HABs





- Results
  - Decreased light availability to submerged aquatic vegetation
  - Low dissolved oxygen levels
  - Fish kills
  - Change in community composition





- Nutrients: on EPA's list of the top 5 causes of impairment
  - Nutrients
  - Pathogens
  - Sediment
  - Oxygen depletion
  - Habitat alterations





- EPA has requested that States develop NNC for all waterbodies
  - TN (causal)
  - TP (causal)
  - Chlorophyll a (response)
  - Turbidity (response)



- Why Should SC set statewide numeric nutrient limits?
  - A starting point permitting and enforcement
  - A numeric standard defines the maximum
    N or P concentration that will
    allow a water body to meet
    its designated use
  - Protective of flora and fauna



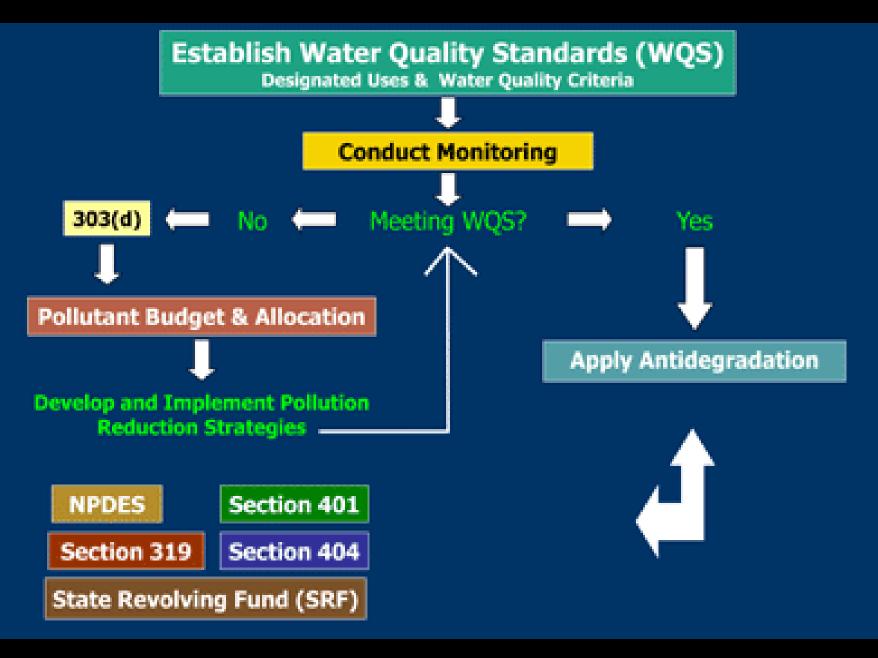


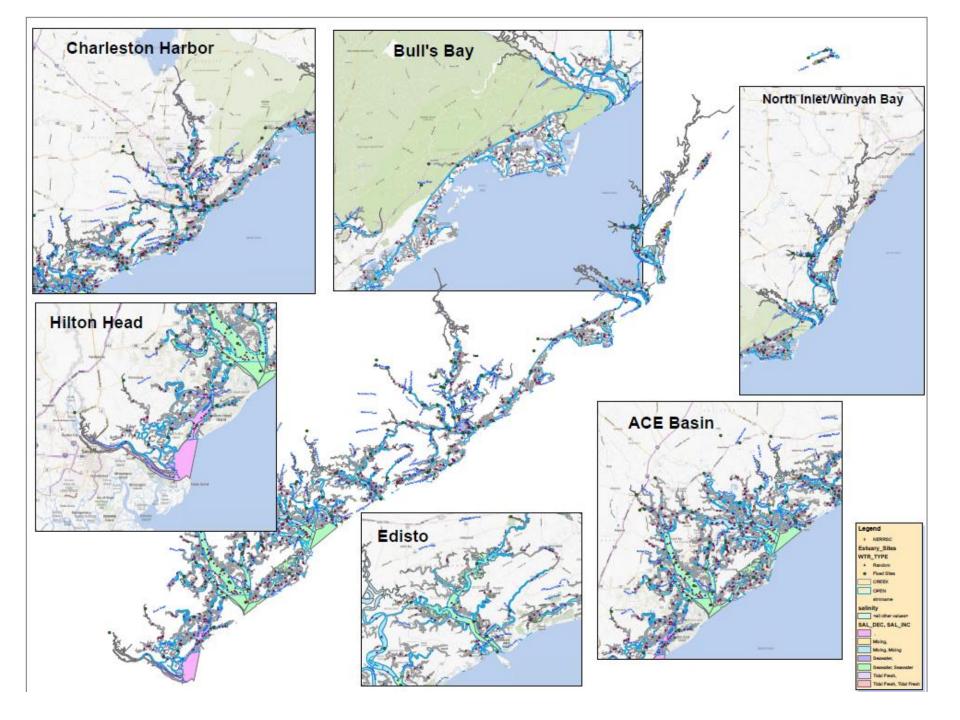
#### SC already has some numeric limits in place Lakes over 40 acres

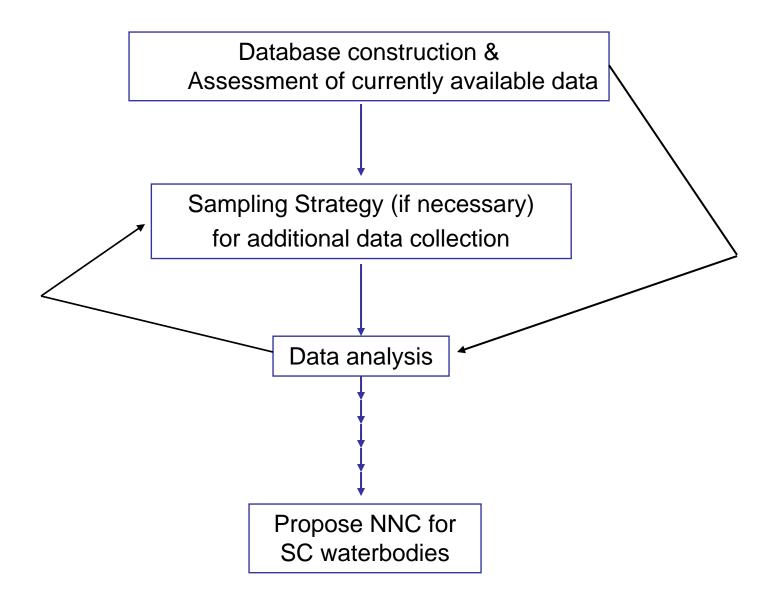
Shall not exceed

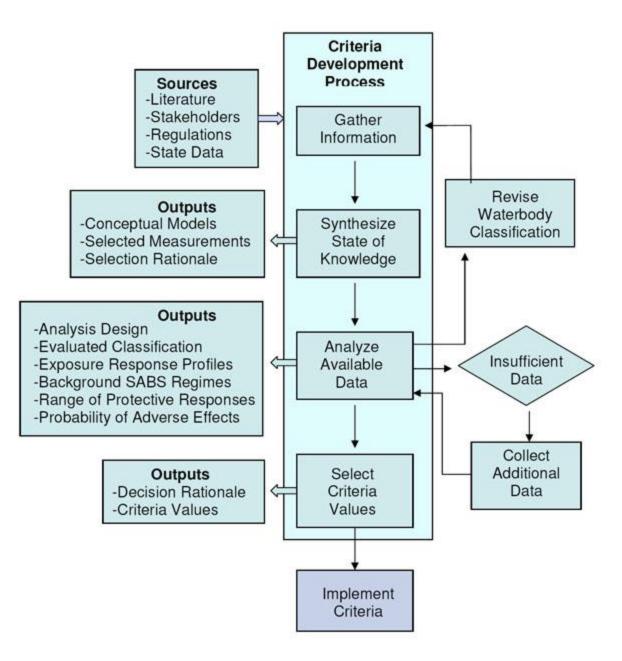


Ecoregion	Blue Ridge	Piedmont & SE Plains	Mid. Atlantic Coastal Plains
Chlorophyll a	10 µg/L	40 µg/L	40 µg/L
ТР	0.02 mg/L	0.06 mg/L	0.09 mg/L
TN	0.35 mg/L	1.5 mg/L	1.5 mg/L







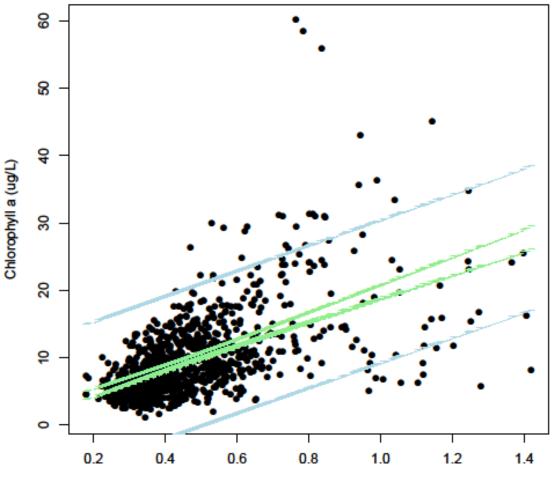




- Goals of Criteria Development
  - -Supportive of designated uses and aquatic life
  - -Scientifically defensible
  - -Realistic/attainable standards
  - -Support from local citizens, stakeholders & academic community



#### North Inlet, June 1999-2012

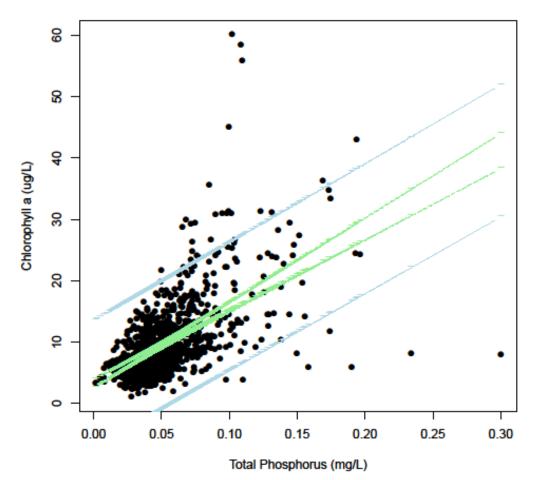


Total Nitrogen (mg/L)



## **South Carolina Department of Health and Environmental Control** *Promoting and Protecting the Health of the Public and the Environment*







- Several approaches recommended by EPA
  - Reference condition approach
  - Data distribution approach
  - Predictive/mechanistic modeling approach
  - And many more . . . . . .

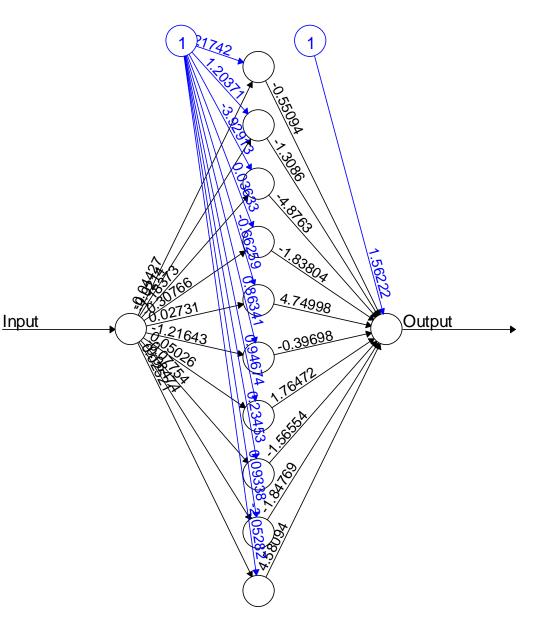


#### Tools

- WERF (Water Environment Research Foundation), recently developed a nutrient modeling toolbox
- BASINS: open source GIS, integrates environmental data, analysis tools and modeling systems
- WASP (Water Quality Analysis Simulation Program): allows users to predict waterbody responses to pollutants
- SWAT (Soil and Water Assessment Tool): for rivers

#### One option, ANN (Artificial Neural Networks)

- -"learns": using "training" data
- -error back propagation algorithms
- -predicts relationships between variables using input data
- -Used in FL and NJ
- -Can model a large number of parameters



#### hidden layer



### **South Carolina Department of Health and Environmental Control** *Promoting and Protecting the Health of the Public and the Environment*

# www.scdhec.gov (803) 898-DHEC (3432)



You

Check us out on YouTube. www.youtube.com/scdhec

