## How do I schedule an Initial Accommodation Meeting?

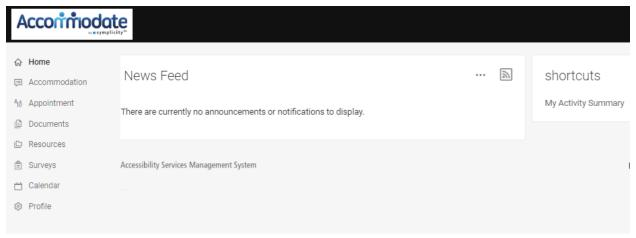
Please remember that before a staff member from the Office of Accessibility and Disability Services can meet to discuss accommodations with a student, the student must submit all necessary and pertinent documentation.

There are four steps to registration:

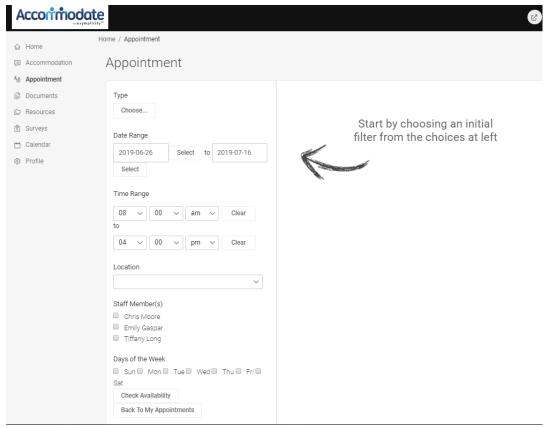
- A. Register through Accommodate
- B. Login to Accommodate
- C. Add Documents in Accommodate
- D. Schedule an Initial Accommodation Meeting in Accommodate

Please note that the necessary steps to do each of these steps to do this can be found on the ADS website.

- 1. Log in to Accommodate
- 2. Click on the 'Appointment' tab on the top of the page



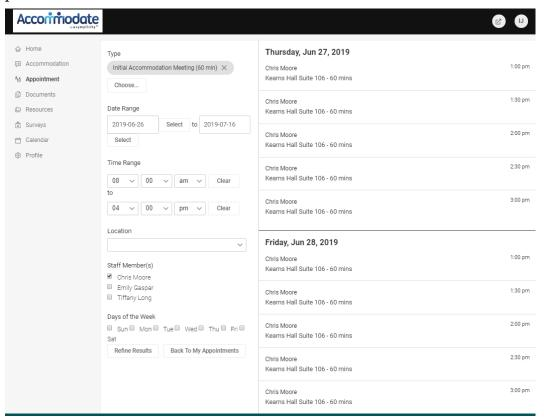
3. Select the dropdown box to find the Appointment type



4. Select 'Initial Accommodation' Meeting



5. Please fill in a date range, and time of day that is most appropriate for your personal schedule.



6. Confirm Meeting Time, and add additional notes if necessary.

